Alphinity Global Equity Fund (Managed Fund)



Performance ¹	I Month %	Quarter %	l Year %	3 Years % p.a.	5 Years % p.a.	7 Years % p.a.	Since Inception ² % p.a.
Fund return (net)	2.0	4.2	19.9	14.6	12.6	12.3	12.3
MSCI World Net Total Return Index (AUD) ³	3.1	7.5	22.4	13.4	11.4	11.3	11.3
Active return ⁴	-1.1	-3.2	-2.5	1.2	1.2	1.8	1.0

Fund facts

Portfolio managers	Jonas Palmqvist, Jeff Thomson, Trent Masters, Mary Manning, Chris Willcocks.
APIR code	HOW0164AU
Inception date	21 December 2015
Investment objective	To outperform the MSCI World Net Index (AUD).
Management fee	0.75% р.а.
Performance fee	10% of the excess return of the Fund above the Performance Benchmark (MSCI World Net Return Index (AUD)) and only paid if performance is above the Performance Hurdle (Reserve Bank of Australia cash rate target). Any negative or unpaid performance is carried forward to the next period. ¹
Buy/sell spread	+0.25% / -0.25%
Fund size	\$419m
Distributions	Annually at 30 June
Min. Investment	\$10,000
Max. cash position	20%

Top 10 positions

Company	Sector	%
Microsoft	Info. Technology	6.1
Alphabet	Communication Services	5.7
NextEra Energy	Utilities	4.4
PepsiCo	Consumer Staples	4.0
Zoetis	Health Care	3.8
Otis Worldwide	Industrials	3.8
Keysight	Info. Technology	3.7
Waste Connections	Industrials	3.6
On Semiconductor	Info. Technology	3.3
Chubb	Financials ex Property	3.3
Total		41.8

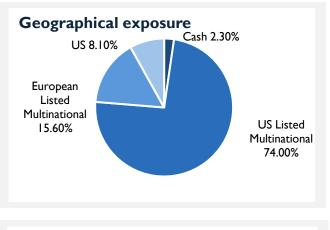
Fund features

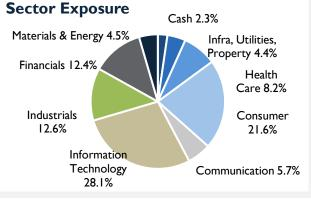
Concentrated: A long only, concentrated portfolio of 25-40 of our best ideas, highly diversified across sectors and regions. A truly global fund consistently exposed to powerful trends reshaping our world.

Discipline: A disciplined process finding quality businesses with strong earnings that are under appreciated by the market. This approach has proven successful across different market cycles.

Talent: A united and deeply experienced team of global portfolio managers each with an average of 22 years of financial experience.

Aligned: Alphinity Investment Management is a boutique firm, strongly aligned with its clients' investment objectives and focused solely on growing clients' wealth.





Data Source: Fidante Partners Limited, 30 June 2023

I Returns are calculated after fees have been deducted and assume distributions have been reinvested. No allowance is made for tax when calculating these figures.

 $2 \mbox{ The inception date for the Fund is } 21 \mbox{ December } 2015$

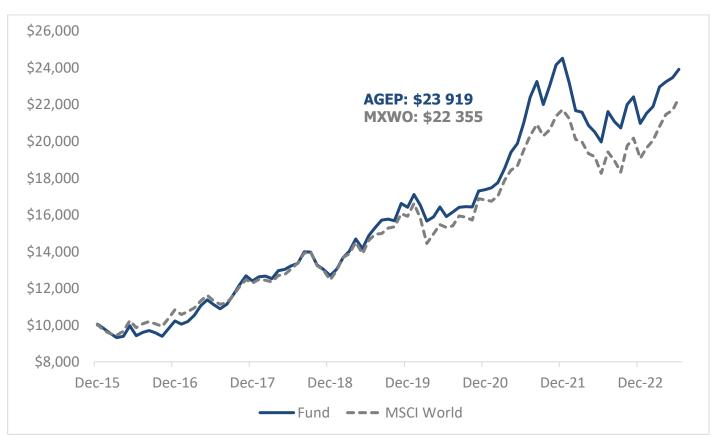
3 From 21 December 2015 to 30 April 2019, the Benchmark was the MSCI World Equity ex Australia (Net) Index. The current index is effective from 1 April 2019. 4 Numbers may not add due to rounding





Alphinity Global Equity Fund MONTHLY REPORT – MAY 2023

Growth of \$10,000 (net of fees)



For further information, please contact:

Fidante Partners Investor Services Phone: I 3 5 I 5 3 Email: info@fidante.com.au Web: www.fidante.com.au

Alphinity Investment Management Web: www.alphinity.com.au

Important information: This material has been prepared by Alphinity Investment Management Limited (ABN 94 002 835 592, AFSL 234668) Alphinity, the investment manager of the Alphinity Global Equity Fund. Fidante Partners Limited ABN 94 002 835 592 AFSL 234668 (Fidante) is a member of the Challenger Limited group of companies (Challenger Group) and is the responsible entity of the Fund. Other than information which is identified as sourced from Fidante in relation to the Fund, Fidante is not responsible for the information in this material, including any statements of opinion. It is general information only and is not intended to provide you with financial advice or take into account your objectives, financial situation or needs. You should consider, with a financial adviser, whether the information is suitable to your circumstances. The Fund's Target Market Determination and Product Disclosure Statement (PDS) available at www.fidante.com should be considered before making a decision about whether to buy or hold units in the Fund. To the extent permitted by law, no liability is accepted for any loss or damage as a result of any reliance on this information. Past performance is not a reliable indicator of future performance. Alphinity and Fidante have entered into arrangements in connection with the distribution and administration of financial products to which this material relates. In connection with those arrangements, Alphinity and Fidante may receive remuneration or other benefits in respect of financial services provided by the parties. Fidante is not an authorised deposit-taking institution (ADI) for the purpose of the Banking Act 1959 (Cth), and its obligations do not represent deposits or liabilities of an ADI in the Challenger Group (Challenger ADI) and no Challenger ADI provides a guarantee or otherwise provides assurance in respect of the obligations of Fidante. Investments in the Fund are subject to investment risk, including possible delays in repayment and loss of income or principal invested. Accor

 ∞ alphinity